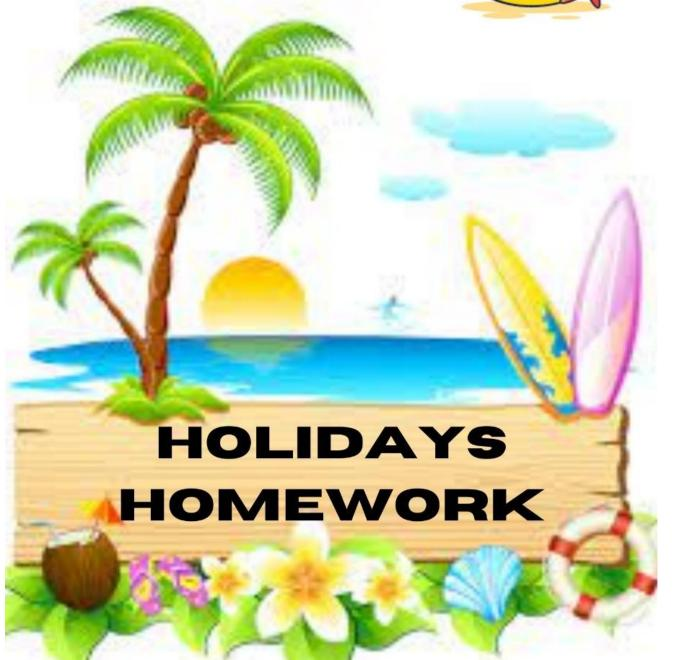
Class- V







Dear Parents,

Summer Vacation is the most awaited time for parents and kids alike. We, at Orleans - The School, understand it very well that presently our proximity to resources is limited. Considering this, we have tried to keep "Summer Holidays Homework" simple and informative but interesting as well, so

that our Woodlanders love to spend their time in completing it.

The objective of holiday's homework is to enable the work independently and also to improve their academic skills.

Here are few suggestions for parents:-

- Make sure that you are spending quality time with your wards amidst this tensed environment. It is very important to keep their anxiety at minimum.
- Giving them small responsibilities in household chores will aid them to be independent.
- Teach them the importance of moral values in their life.
- Motivate them to read good books.
- Encourage them to do one handwriting page each of English and Hindi daily.
- Keeping in view the prevailing situation indulge yourself in various indoor games with them.

So, make these holidays memorable for them by providing a nurtured and stimulated environment at home which is full of fun, excitement, and learning.



GENERAL INSTRUCTIONS

- Attempt all questions.
- Do the work neatly on A-4 size sheets.

1. 1. Gateway to good handwriting: -

It is rightly said that good handwriting tells us about personality of a person. Help your child to –

a) Practice of cursive writing in your notebook. (10 pages)

ACTIVITY TIME



Make flower sticks with your photograph in middle to show sets of Antonyms & synonyms. You can use the words given below. Give the antonyms of the words given below: -

- a. before
- **b.** sleep
- **c.** tire
- d. relaxed
- e. behind
- **f.** wet
- g. outside
- h. covered
- i. cold
- **j.** disappeared



Q3. Complete the sentences using synonyms of the words given in the table.


helped	abandoned	confessed	foretold	surrendered	summoned	

A.The rowdy children were	to the principal's office. (called)
B.The infant had beenby	y her parents on the doorstep of an orphanage.
(left)	
C.When tortured, the criminal finally	yto the murder that he had committed.
(admitted)	
D.Team worked together and	_each other in completing the collage. (assisted)
E.Sahilthe upcoming victor	ory of the Indian team. (predicted)
F.After many losses army finally	to their enemies. (submitted)

Project:

Q4. Create a pictorial dictionary comprising of 20-30 words. You can use the YouTube linkprovided for reference.

https://www.youtube.com/watch?v=0ViLSIq0oNo



Writing Skills

Q5. Describe the picture given below in about 80-100 words.



WATCH, LISTEN and ENACT

Read and listen to any one story given below and choose any one of your favourite character from that and try to enact with your friend/parent and record a video for the same.

Here's a link of few stories: -


https://www.youtube.com/watch?v=K6qWAv84MAs

https://www.youtube.com/watch?v=-JryyTDc2rU

https://www.youtube.com/watch?v=zpqFGTEN3qk

Note: - Revise all the work done till now

SOCIAL STUDIES



I SURF, I LEARN!!!!!

IMPORTANT NOTE – a) All the work should be done neatly and in your own handwriting.

b) Revise all the question & answers done till date.

- Q1. Make a collage on plants and wildlife animals.
- Q2. Collect information about any historical place in India and prepare a report on it.
- Q3. Explain the following a. Latitudes b. Longitudes c. Grid
- Q4. Collect the pictures of any five freedom fighters and write few lines about each of them in a scrap book.
- Q5. Find out which National Highway is the oldest road in India. Also find out who built it and when. Write the names of states through which this National Highway pass.

COMPUTER



I SURF, I LEARN!!!!!

IMPORTANT NOTE – a) All the work should be done neatly and in your own handwriting.

b) Revise all the question & answers done till date.

Take the help of Internet and your textbooks and answer the following questions given below:-

- Q1. What do mean by Computer Generations? Write all computer generations with their pictures in details.
- Q2. Write Do's and Don'ts while working on computer in lab/ in home.
- Q3. What are the strength and weaknesses of computer?
- Q4. Paste a picture of computer keyboard and define its keys in detail.
- Q5. Identify the parts of computer and make a list of the same with their pictures on A3 sheet.

MATHS

- 1. Practice all the examples given in chapter 1 and 2 in Maths Practice Notebook.
- 2. Learn and write tables from 2 to 20 in Maths Practice Notebook.

ACTIVITY:

Experiential Learning: Study a two thousand rupee note, five hundred rupee note, hundred rupee note and fifty rupee note.

- (A) Write down the given features of each note:
 - * Colour of each note.
 - * Number of languages on the note.
 - * Name the person whose signature is there on the notes.
 - * Special number of each note.
 - * Convert the amount of each note into paise.
- (B) If you have bought 5 registers costing ₹ 119.50 each and 7 pens costing ₹ 10.50 each and paid a 2000 rupee note to the shopkeeper, how much did you get back?
- (c) Summer Break Holidays' Assignment (Sikkim Project):

Sikkim shares borders with Nepal, Bhutan and Tibet (Neighbouring countries) and with West Bengal (Neighbouring states). Find the population of Sikkim, Nepal, Bhutan, Tibet and West Bengal and answer the following questions.

- * Arrange their population in ascending order.
- * Write their population in words according to the Indian system of numeration.
- * Add the highest and lowest population.

SCIENCE

- 1. Activity- Grow baby plants from seedless plants during your holidays. You will be amazed to know that the top section of a few vegetables like carrot, turnip, onion and potato (some of these vegetables are available in summer season) can be used to grow new baby plants. Follow these easy steps. ➤ Put the top of the carrot or turnip in a deep dish, leaving some space between them. ➤ Pour water into the dish till the vegetable tops are covered by water.
- ➤ Add some water every day to maintain the water level. After 10 days you will observe little seedlings coming out of the vegetable tops. Plant them in different pots. Watch the plants grow and take good care of these plants during your holidays. ➤ Click pictures of the seedling and paste them in your holiday homework sheet.
- 2. Without plastic the world is a beautiful place to live in,

SAY NO TO PLASTIC BAGS AND SAY YES TO JUTE BAGS

Make a jute hand bag and decorate it.

CRITERIA FOR EVALUATION: Content, Knowledge & Relevant Data, Presentation, Creativity, Explanation

Q.3. Solve the given worksheet in your science notebook.

WORKSHEET

Question 1 State True or False:

- (a) Deficiency of Iron causes Anaemia.
- (b) Vitamin D helps in clotting of blood.
- (c) Deficiency of Vitamin C Causes Scurvy.
- (d) Carbohydrates and fats mainly provide energy to our body.
- (e) Some nutrients get lost in the process of cooking.
- (f) Dietary fibres are also known as roughage.

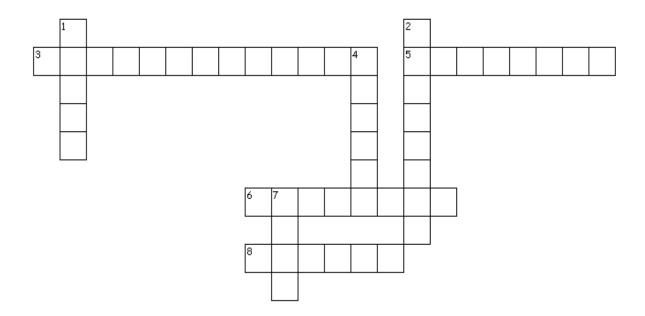
Question 2 Fill in the Blanks

1. Sea Food is a rich	source of
2	_helps in protecting our body against diseases.
3. A solution of	and Caustic Soda is used to detect the presence of proteins.
4. Food containing _	are often called the body building foods.
5. Vitamin	_keeps our skin healthy.
6 is e	ssential for forming haemoglobin in the blood.
7. Wounds take long	ger time to heal when we have deficiency of
8 for the b	ody should contain a variety of food items.

Question 3 Match the column

Column A	Column B	
Carbohydrates and fats	Protective food	
Proteins	Causes loss of Vision	
Vitamins and Mineral	energy-giving food.	
Dietary fibres	Causes the disease called goitre.	
Iodine deficiency	They help us in easy digestion of food.	
Lack of vitamin A	Body-building food	

Question 4 Crossword



Across

- 3. They are oxidized in the body into simple sugars like glucose.
- 5. They are also known as Dietary fibres
- 6. They are chemical substances that help in maintaining a healthy body
- 8. Proper functioning of thyroid gland.

Down

- 1. It protects us from dehydration.
- 2. They act as building blocks and serve as materials helping in growth and repair of the body cells and tissues.
- 4. It is required to carry nerve impulses in the body
- 7. It is required for Formation of haemoglobin in red blood cells

• Lets go through the work done in class-

Learn and revise the work given to you. Go thoroughly through the chapters taught and solve the above worksheet, you can take help from the internet.

FRENCH

NOTE-Revise all the work till now.

Q1. Make a book mark related to French culture.

Q2.Make a Scrapbook related to French Culture.(Monuments, Cuisine, Festival etc.)







नोट - समस्त कार्य A-4 शीट पर कीजिए

१. निम्नलिखित अपठित गद्यांश को पढ़कर प्रश्नों के उत्तर दीजिए -

घर से बाहर खेलने के कई फायदे हैं | इससे यह पता चलता है कि हमें किस तरह अपने आस-पास के लोगों और दोस्तों के साथ व्यवहार करना है। घर से बाहर खेले जाने वाले खेलों की वजह से नए-नए दोस्त बनते हैं। इस तरह के खेलों से शारीरिक और मानसिक मज़बूती बढ़ती है। सारा दिन कंप्यूटर या टेलीविजन के आगे बैठे रहने से शरीर मोटा और आलसी हो जाता है, लेकिन इस तरह के खेल (आउटडोर गेम्स) न केवल आपके शरीर को, बल्कि हमारे दिमाग को भी सक्रिय बनाते हैं | जब हम घर से बाहर खेलने जाते हैं तो अपने आस-पास के पर्यावरण और माहौल की जानकारी पाते हैं । इससे पर्यावरण के प्रति जागरूकता बढ़ती है। नए बच्चों और दोस्तों के साथ मिलकर हर दिन कुछ नया सीखने को मिलता है, इसलिए इन खेलों से सीखने की क्षमता बढ़ती है। इनसे नेतृत्व की भावना बढ़ती है। इन्हीं खेलों के द्वारा हम टीम का नेतृत्व करना सीखते हैं और "टीमवर्क" को समझते हैं । अनेक बच्चों के साथ खेलने की वजह से हम समूह में काम करने के लिए प्रेरित होते हैं ।

उत्तर लिखिए

- १. घर के बाहर खेलने के क्या लाभ हैं ?
- कंप्यूटर या टेलीविज़न के सामने बैठे रहने के क्या नुकसान हैं ?
- नए बच्चों के साथ खेलने से आप क्या सीखते हैं ?
- बाहर खेले जाने वाले कुछ खेलों के नाम लिखिए |
- गदयांश का उचित शीर्षक लिखिए |

विपरीत शब्द लिखिए-

- बाहर-
- नया -
- सकिय-
- आलसी-
- फायदा-

सुनहरी धूप

प्रश्न 1. पाठ 1 'काँटों में राह बनाते हैं ' नामक कविता के

प्रश्न 2. पाठ संख्या 1 ,2 ,3 के सभी अभ्यास कार्य पूर्ण क

प्रश्न 3 . प्रतिदिन एक पृष्ठ हिन्दी की सुलेख लिखें।

हिन्दी व्याकरण

प्रश्न 1. पाठ संख्या 1 ,2 ,15 ,11,19 के अभ्यास कार्य पूर्ण करें।

प्रश्न 2. पाठ कहानी-लेखन से पृष्ठ संख्या 110एवं 111 के चित्रों को देखकर कहानी निर्माण कीजिए।

प्रश्न 3. वर्णमाला संख्या को A-3 चार्ट पर स्वर तथा उनकी मात्राएँ लिखिए।

प्रश्न 4. प्रतिदिन एक पृष्ठ हिन्दी सुलेख लिखें।

ART & CRAFT

- Do page no.:- 5 and 7 -Craft work page no:- 8

-Craft best out of waste :- Lion mask

Materials:- sheets (orange, yellow, and brown)



